

"ARCHITECTURE SHOULD SPEAK OF ITS TIME AND PLACE, BUT YEARN FOR TIMELESSNESS."

FRANK GEHRY





LUXURY FREEHOLD CITY LIVING

A stone's throw from Orchard Road, III Cuscaden is a stunning new development tucked away in Cuscaden Walk. It offers an escape from the excitement of the city, yet with all the conveniences of Singapore's most famous shopping belt at your doorstep.

SCALE 1:7250

HOSPITALS | MEDICAL CENTRES SCHOOLS

MALLS | HOTELS GOVERNMENT INSTITUTIONS OTHERS





ENTRANCE COU

RETREAT TO AN URBAN OASIS

Rising amidst lush foliage, III Cuscaden beckons you home. Its mirrored façade and enveloping greenery strike a delicate balance, a prelude to what awaits beyond - a carefully orchestrated mix of modernity, luxury and sophisticated living.





MAIN POOL @ LEVEL 1

- 1. Pool Lounge
- 2. Lap Pool
- 3. Sun Deck
- 4. Cascade Walkway
- 5. Entrance Court
- 6. Lift Lobby

- 7. Outdoor Shower
- 8. Washroom
- 9. Wash Area
- 10. Chill Suite
- 11. Pool Cabanas E. Genset on top of Substation
 - F. Bin Point

A. Bulk Meter

B. Side Gate

C. Guardhouse

D. Substation


G. Rear Gate to Orchard MRT





- 1. Bamboo Lounge
- 2. Contemplation Path
- 3. Reading Alcove
- 4. Washroom

- 5. Reflection Deck
- 6. Garden Cocoons
- 7. The Hammock









||| COMMUNE ||| THE SALONS @ LEVEL 14

1. SALON N° 20

Private entertainment suite comprising:

- a) Games area with pool table and electronic dart boards
- b) 20-person dining area
- c) Separate large hospitality lounge
- d) Kitchen equipped with teppan and flat-top, induction-top, refrigerator and wash area

2. **SALON Nº 16**

Private entertainment suite comprising:

- a) 16-person dining area
- b) Separate bar hospitality lounge
- c) Kitchen equipped with induction-top, refrigerator and wash area

3. **SALON Nº 10**

Private entertainment suite comprising:

- a) 10-person dining area
- b) Separate hospitality lounge
- Kitchen equipped with teppan and flat-top, refrigerator and wash area

4. Washroom





||| CHARGE ||| WELLNESS @ LEVEL 20

- 1. Yoga Deck
- 2. Stretching Deck
- 3. TRX Corner
- 4. Outdoor Fitness Area

- 5. Indoor Gym
- 6. Dip Pool
- 7. Washroom

- 8. Steam Room
- 9. Time-out Zone
- 10. Massage Pavilion









- 1. Sky Bar
- 2. Sky Pool
- 5. Washroom

4. Outdoor Shower

- 3. Sky Pool Lounge
- A. Domestic Water Tank



@ LEVEL 3





SAVOUR ME TIME

Green pockets of space on every alternate floor provide residents a

quiet retreat to pause, read and relax.

@ LEVEL 10, 12 & 16



@ LEVEL 18

@ LEVEL 5 & 8



COMPOSE
LARGE SKY COURT

@ LEVEL 22



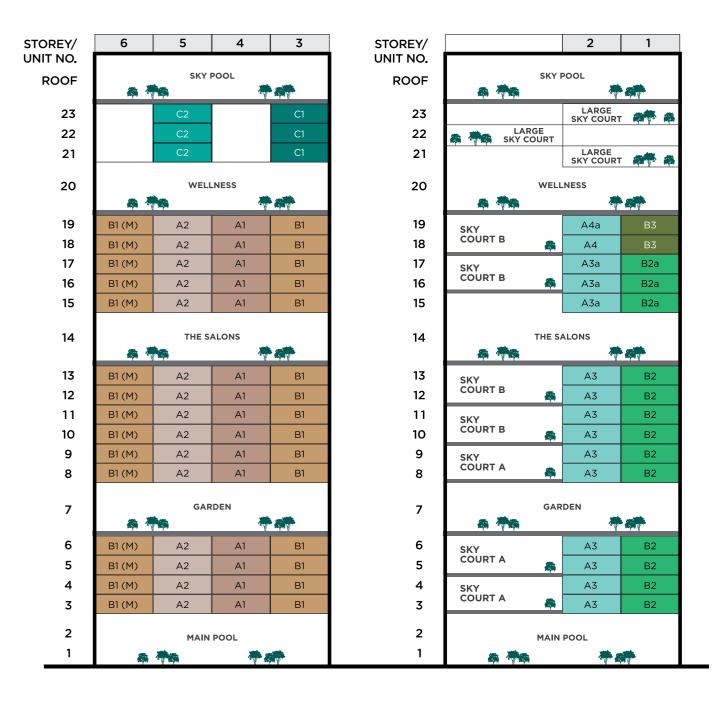
@ LEVEL 21 & 23







DIAGRAMMATIC CHART





"DESIGN IS NOT JUST WHAT IT LOOKS LIKE AND FEELS LIKE. DESIGN IS HOW IT WORKS."

STEVE JOBS

INTERIORS STEEPED IN STYLE AND LUXURY

Carefully thought-out living spaces that invite comfort, exude modern elegance and most of all, make sense.



















IMPRESSION ONLY

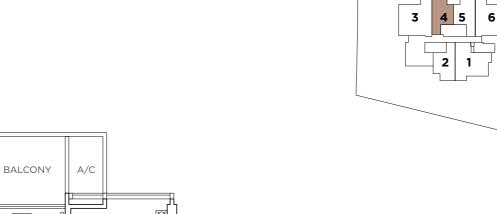


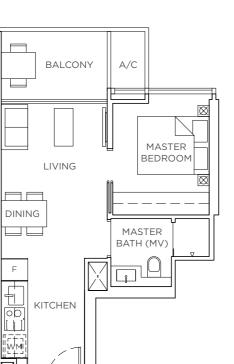




A1 - 42 SQ M | 452 SQ FT

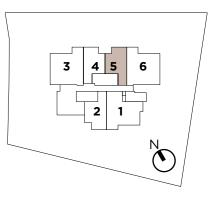
#03-04 - #06-04 #08-04 - #13-04 #15-04 - #19-04

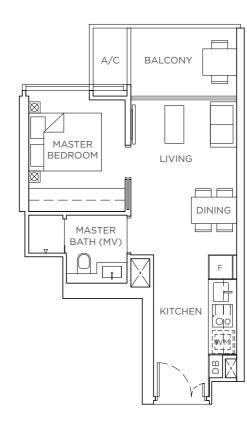




A2 - 43 SQ M | 463 SQ FT

#03-05 - #06-05 #08-05 - #13-05 #15-05 - #19-05







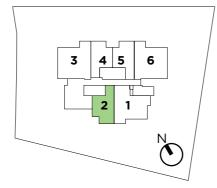
Area includes A/C ledge, balcony, PES, roof terrace and void (where applicable). Orientation and facings will differ depending on the unit you are purchasing (please refer to the key plan). All plans are not to scale and subject to changes as may be required by relevant authorities. All floor areas are estimated and subjected to final survey.

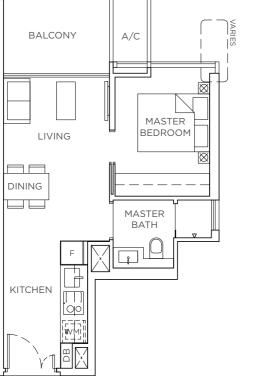
A/C - Air-Conditioning Ledge | DB - Distribution Board | F - Fridge | MV - Mechanical Vent | WC - Water Closet | WM - Washing Machine

Area includes A/C ledge, balcony, PES, roof terrace and void (where applicable). Orientation and facings will differ depending on the unit you are purchasing (please refer to the key plan). All plans are not to scale and subject to changes as may be required by relevant authorities. All floor areas are estimated and subjected to final survey.

A3 - 44 SQ M | 474 SQ FT

#03-02 - #06-02 #08-02 - #13-02







A3a - 44 SQ M | 474 SQ FT

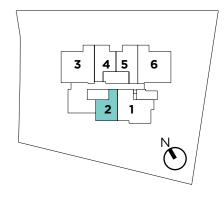
#15-02 - #17-02

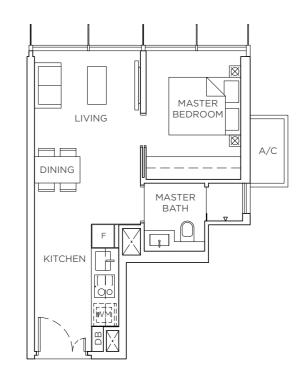
A/C - Air-Conditioning Ledge | DB - Distribution Board | F - Fridge | MV - Mechanical Vent | WC - Water Closet | WM - Washing Machine

Area includes A/C ledge, balcony, PES, roof terrace and void (where applicable). Orientation and facings will differ depending on the unit you are purchasing (please refer to the key plan). All plans are not to scale and subject to changes as may be required by relevant authorities. All floor areas are estimated and subjected to final survey.

A4 - 39 SQ M | 420 SQ FT

#18-02



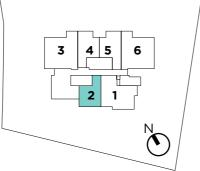


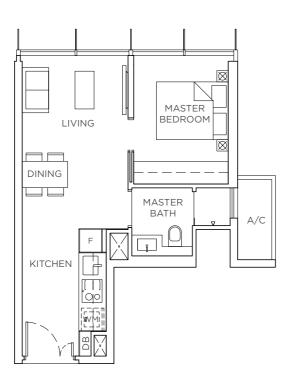
A/C - Air-Conditioning Ledge | DB - Distribution Board | F - Fridge | MV - Mechanical Vent | WC - Water Closet | WM - Washing Machine

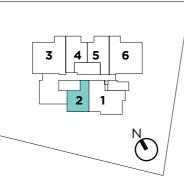
Area includes A/C ledge, balcony, PES, roof terrace and void (where applicable). Orientation and facings will differ depending on the unit you are purchasing (please refer to the key plan). All plans are not to scale and subject to changes as may be required by relevant authorities. All floor areas are estimated and subjected to final survey.

A4a - 39 SQ M | 420 SQ FT

#19-02





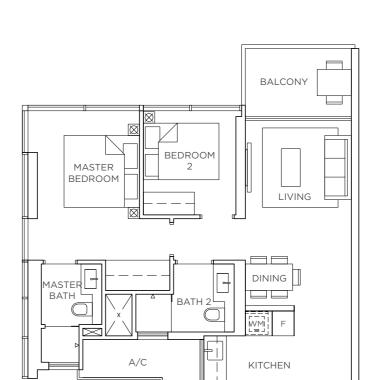


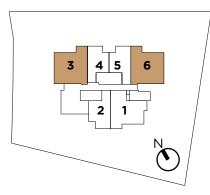
B1 - 71 SQ M | 764 SQ FT

#03-03 - #06-03 #08-03 - #13-03

#15-03 - #19-03

#03-06 - #06-06 (Mirror) #08-06 - #13-06 (Mirror) #15-06 - #19-06 (Mirror)





A/C - Air-Conditioning Ledge | DB - Distribution Board | F - Fridge | MV - Mechanical Vent | WC - Water Closet | WM - Washing Machine

Area includes A/C ledge, balcony, PES, roof terrace and void (where applicable). Orientation and facings will differ depending on the unit you are purchasing (please refer to the key plan). All plans are not to scale and subject to changes as may be required by relevant authorities. All floor areas are estimated and subjected to final survey.

A/C - Air-Conditioning Ledge | DB - Distribution Board | F - Fridge | MV - Mechanical Vent | WC - Water Closet | WM - Washing Machine

Area includes A/C ledge, balcony, PES, roof terrace and void (where applicable). Orientation and facings will differ depending on the unit you are purchasing (please refer to the key plan). All plans are not to scale and subject to changes as may be required by relevant authorities. All floor areas are estimated and subjected to final survey.

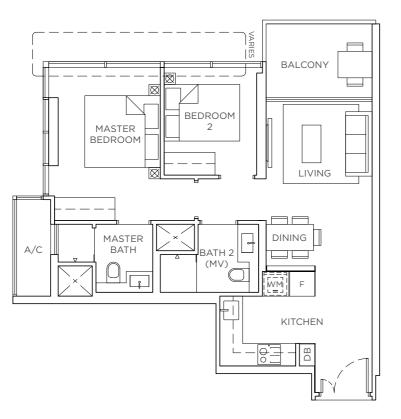
B2 - 68 SQ M | 732 SQ FT

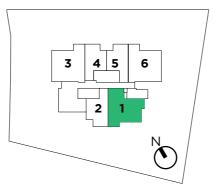
#03-01 - #06-01 #08-01 - #13-01

B2a - 68 SQ M | 732 SQ FT

#15-01 - #17-01

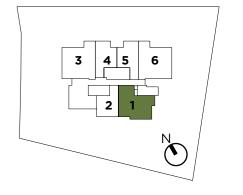


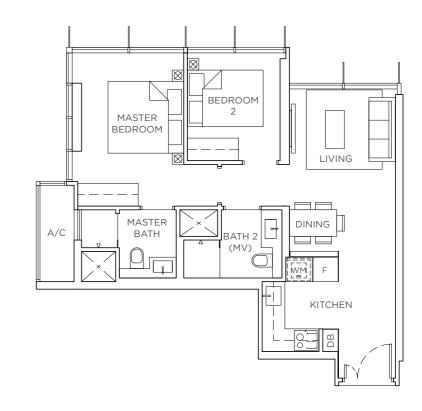




B3 - 61 SQ M | 657 SQ FT

#18-01 - #19-01





A/C - Air-Conditioning Ledge | DB - Distribution Board | F - Fridge | MV - Mechanical Vent | WC - Water Closet | WM - Washing Machine

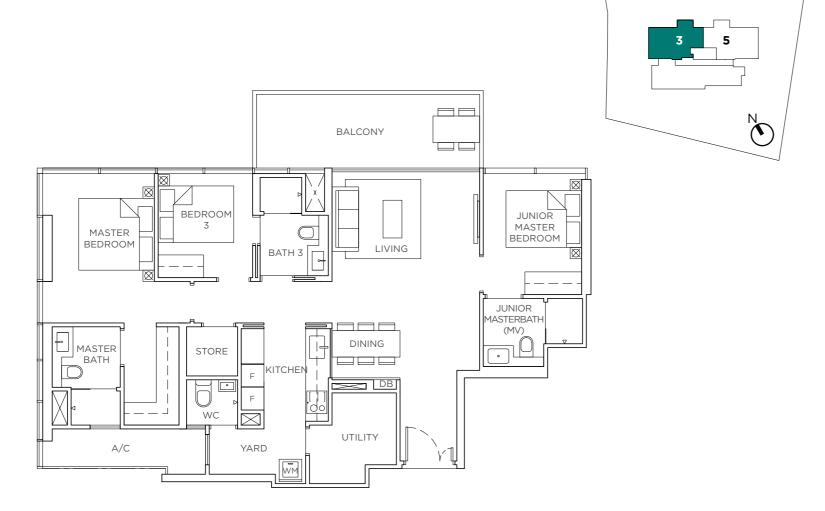
Area includes A/C ledge, balcony, PES, roof terrace and void (where applicable). Orientation and facings will differ depending on the unit you are purchasing (please refer to the key plan). All plans are not to scale and subject to changes as may be required by relevant authorities. All floor areas are estimated and subjected to final survey.

A/C - Air-Conditioning Ledge | DB - Distribution Board | F - Fridge | MV - Mechanical Vent | WC - Water Closet | WM - Washing Machine

Area includes A/C ledge, balcony, PES, roof terrace and void (where applicable). Orientation and facings will differ depending on the unit you are purchasing (please refer to the key plan). All plans are not to scale and subject to changes as may be required by relevant authorities. All floor areas are estimated and subjected to final survey.

C1 - 118 SQ M | 1,270 SQ FT

#21-03 - #23-03



C2 - 119 SQ M | 1,281 SQ FT

#21-05 - #23-05



A/C - Air-Conditioning Ledge | DB - Distribution Board | F - Fridge | MV - Mechanical Vent | WC - Water Closet | WM - Washing Machine

Area includes A/C ledge, balcony, PES, roof terrace and void (where applicable). Orientation and facings will differ depending on the unit you are purchasing (please refer to the key plan). All plans are not to scale and subject to changes as may be required by relevant authorities. All floor areas are estimated and subjected to final survey.

A/C - Air-Conditioning Ledge | DB - Distribution Board | F - Fridge | MV - Mechanical Vent | WC - Water Closet | WM - Washing Machine

Area includes A/C ledge, balcony, PES, roof terrace and void (where applicable). Orientation and facings will differ depending on the unit you are purchasing (please refer to the key plan). All plans are not to scale and subject to changes as may be required by relevant authorities. All floor areas are estimated and subjected to final survey.

"THE DIFFERENCE BETWEEN SOMETHING GOOD AND SOMETHING GREAT IS ATTENTION TO DETAIL."

CHARLES R. SWINDOLL















FITTINGS, FINISHINGS **AND FINESSE**

Every detail has been carefully selected and quality crafted, such as award-winning faucets from Gessi, luxury kitchen appliances from Gaggenau, and electrical fittings from Vimar.













SPECIFICATIONS OF THE BUILDING

1) FOUNDATION

Reinforced Concreted Raft Foundation or Reinforced Concrete Piles Foundation.

2) SUPERSTRUCTURE

Reinforced concrete and/or Pre-Stressed reinforced concrete and/or Precast reinforced concrete and/or Structural steel to Engineer's design and specification.

WALLS

a) External Wall

Reinforced concrete and/or lightweight concrete panel and/or masonry walls and/or curtain wall system.

b) Internal Wall

Reinforced concrete wall and/or lightweight concrete panel/blocks and/or pre-cast reinforced concrete wall and/or masonry walls and/or drywall partition system.

- a) Reinforced concrete roof with insulation and appropriate waterproofing system.
- b) Metal Roof: metal roof with appropriate insulation.

5) CEILING

Refer to Ceiling Height Schedule for the floor-to-ceiling height in the Unit.

a) Apartment Unit

- i) Living/Dining/Bedroom/Hallway to Bedroom/Balcony.
- ii) Plaster ceiling board/or bulkhead to designated area (where applicable).
- iii) Kitchen/Master Bathroom/Common Bathroom/Toilet.
- iv) Plaster ceiling board/or bulkhead to designated area (where applicable).

b) Common Area

- i) Lift Lobbies/Corridors/Indoor Gym/Function Room.
- ii) Plaster ceiling board and/or skim coat and/or bulkhead to designated area with paint finish (where applicable)
- iii) Car Park/Ramp/Staircase and Landing.
- iv) Skim coat and/or bulkhead to designated area with paint finish (where applicable).

6) FINISHES

a) Walls

- i) Apartment Unit
- (1) Living/Dining/Bedroom/Hallway to Bedrooms
- Cement and sand plaster and/or skim coat with paint finish (up to false ceiling or at exposed surface only).
- (2) Master Bathroom/Junior Master Bathroom
- Marble (up to false ceiling height where applicable and no marble behind vanity cabinets 7) WINDOWS and mirror where applicable).
- (3) Common Bathroom
- Marble (up to false ceiling height where applicable and no marble behind vanity cabinets and 8) DOORS mirror where applicable).

Cement and sand plaster finish and/or skim coat with paint finish (up to false ceiling height where applicable).

(5) WC (Only for Type C1 and C2)

Porcelain and/or homogenous tiles and/or ceramic tiles (up to false ceiling height where applicable and no tiles behind mirror where applicable) and/or cement and sand plaster finish and/or skim coat with paint finish (up to false ceiling height where applicable).

Cement and sand plaster and/or skim coat with paint finish (where applicable).

- (7) Utility/Yard/Store
- Cement and sand plaster and/or skim coat with paint finish (where applicable).

ii) Common Area

- (1) Main Lift Lobbies (Basement 1, 2 and 1st storey)
- Stone and/or porcelain and/or homogenous tiles and/or ceramic tiles and/or cement and sand plaster and/or skim coat with paint finish.
- (2) Typical Floor Lift Lobbies (3rd to 23rd storey)
- Stone and/or porcelain and/or homogenous tiles and/or ceramic tiles and/or cement and sand plaster and/or skim coat with paint finish.

- (3) Common Corridors/Staircases and Car Park
- Cement and sand plaster and/or skim coat with paint finish.
- (4) All external walls including Balconies

Cement and sand plaster with spray textured and/or paint finishes.

b) Floor

- i) Apartment Unit
- (1) Living/Dining/Bedroom/Kitchen/Hallway to Bedrooms/Yard (where applicable) Marble with skirting.
- (2) Master Bathroom/Junior Master Bathroom Marble
- (3) Common Bathroom
- Marble

(4) Bedrooms

Timber and/or engineered timber strips with skirting.

(5) Balcony

Porcelain and/or homogenous tiles and/or ceramic tiles.

(6) Utility/Store (Only for Type C1, C2)

Porcelain and/or homogenous tiles and/or ceramic tiles.

(7) WC (Only for Type C1, C2)

Porcelain and/or homogenous tiles and/or ceramic tiles.

(8) A/C Ledge

Cement and sand screed.

ii) Common Area

- (1) Main Lift Lobbies (Basement 1, 2 and 1st storey)
 - Stone and/or porcelain and/or homogenous tiles and/or ceramic tiles.
- (2) Typical Floor Lift Lobbies (3rd to 23rd storev)
- Stone and/or porcelain and/or homogenous tiles and/or ceramic tiles.

Stone and/or porcelain and/or homogenous tiles and/or ceramic tiles or cement and sand screed.

- (4) Staircases
- Cement and sand screed.

All windows of the units shall be powder-coated finish aluminium frame with tinted and/or clear glass and/or frosted glass where appropriate to Architect's design and specification.

a) Main Entrance

Approved fire-rated timber door complete with approved ironmongery to Architect's design and specification.

b) Bedrooms/Bathrooms

Solid/Hollow core timber swing door and/or sliding door complete with approved ironmongery to Architect's design and specification.

c) Kitchen (applicable to only Type C1, C2)

Timber and/or aluminium framed/frameless glass sliding door and/or swing door and/or pocket door and/or slide and fold door complete with approved ironmongery to Architect's design and specification.

d) WC, Store, Utility (applicable to only Type C1, C2)

Timber and/or aluminium framed swing door and/or slide and fold door complete with approved ironmongery to Architect's design and specification.

Aluminium framed sliding and/or swing door and/or slide and fold door complete with approved ironmongery to Architect's design and specification.

9) SANITARY FITTINGS

a) Master Bathroom and Junior Master Bathroom

- i) One shower compartment complete with shower mixer set and shower set (Gessi)
- ii) One water closet (Duravit)
- iii) One vanity cabinet complete with basin (Duravit) and mixer (Gessi)
- iv) One mirror
- v) One towel rail
- vi) One toilet paper holder

b) Common Bathroom

- i) One shower compartment complete with shower mixer and shower set (Gessi)
- ii) One water closet (Duravit)
- iii) One vanity cabinet complete with basin (Duravit) and mixer (Gessi)
- iv) One mirror
- v) One towel rail
- vi) One toilet paper holder

c) WC (Only to Type C1 and C2)

- One water closet
- ii) One wash basin complete with tap
- iii) One shower set
- iv) One toilet paper holder
- v) One mirror

10) ELECTRICAL INSTALLATION

- a) Electrical wiring below false ceiling within the units shall generally be concealed where possible. Electrical wiring above ceilings and main entrance corridor shall be in exposed trays and/or conduits and/or trunking.
- b) Type and number of lighting and power points refer to Electrical Schedule for details.

11) TV/CABLE SERVICES/TELEPHONE POINTS

Number of TV/Cable Services/Telephone points - refer to Electrical Schedule for details.

12) LIGHTNING PROTECTION

Lightning Protection System shall be provided in accordance with Singapore Standard SS555 2010.

13) PAINTING

a) External Wall

Spray textured paint finish and/or emulsion paint to designated area

(A) Bulk Meter

(B) Side Gate

(C) Guardhouse

(D) Substation

(F) Bin Point

b) Internal Wall

Emulsion paint finish.

14) WATER PROOFING

Waterproofing shall be provided to floors of Bathrooms, Kitchens (below cabinets), Toilet, Balconies.

15) DRIVEWAY AND CAR PARK

a) Surface driveways and entrance courtyard

Concrete/stone pavers and/or tiles and/or pre-mix and/or concrete floor and/or grass-cell pavers.

(E) Genset On Top of Substation

(G) Rear Gate to Orchard MRT

b) Basement Car Park and ramps to Basement

Reinforced concrete slab with hardener.

16) LANDSCAPE / RECREATIONAL FACILITIES AND ELEMENTS

a) Chill

- Main Pool @ Level 1
- (1) Pool Lounge
- (2) Lap Pool (3) Sun Deck
- (4) Cascade Walkway
- (5) Entrance Court
- (6) Lift Lobby
- (7) Outdoor Shower (8) Washroom
- (9) Wash Area (11) Pool Cabanas
- (10) Chill Suite

- b) Contemplate
 - Garden @ Level 7
 - (1) Bamboo Lounge
 - (5) Reflection Deck (2) Contemplation Path (6) Garden Cocoons
 - (7) The Hammock (3) Reading Alcove
 - (4) Washroom

c) Commune

The Salons @ Level 14

(1) Salon N° 20

Private entertainment suite comprising:

- (a) Games area with pool table and electronic dart boards
- (b) 20-person dining area
- (c) Separate large hospitality lounge
- (d) Kitchen equipped with teppan and flat-top, induction-top, refrigerator and wash area

(2) Salon Nº 16

Private entertainment suite comprising:

(a) 16-person dining area

(b) Separate bar hospitality area

(c) Kitchen equipped with induction-top, refrigerator and wash area

(10) Massage Pavilion

(A) Domestic Water Tank

(3) Salon N° 10

- Private Entertainment Suite comprising: (a) 10-person dining area
- (b) Separate hospitality lounge
- (c) Kitchen equipped with teppan and flat-top, refrigerator and wash area

d) Charge

Wellness @ Level 20

(4) Washroom

- (1) Yoga Deck (6) Dip Pool
- (2) Stretching Deck (7) Washroom
- (3) TRX Corner (8) Steam Room (4) Outdoor Fitness Area (9) Time-out Zone

(5) Indoor Gym

- e) Captivate Sky Pool @ Level 24
- (4) Outdoor Shower (1) Sky Bar
- (5) Washroom (2) Sky Pool

(3) Sky Pool Lounge

- f) Compose i) Sky Court A @ Level 3. 5 & 8
- ii) Sky Court B @ Level 10. 12. 16 & 18
- iii) Large Sky Court @ Level 21, 22 & 23

17) ADDITIONAL ITEMS

- i) Built-in kitchen cabinets with quartz and/or engineered tile worktop complete with sink and mixer (Gessi), cooker hood (Gaggenau) and induction hob (Gaggenau)
- ii) Built-in microwave (Gaggenau)

vii) Dryer (Gaggenau) (Only to Type C1 and C2)

- iii) Bulit-in oven (Gaggenau) (Only to Type C1 and C2)
- iv) Built-in integrated fridge (Gaggenau)
- v) Washing machine cum dryer (Bosch) (Only to all Type A,B) vi) Washing machine (Gaggenau) (Only to Type C1 and C2)

b) Bedroom wardrobe

Built-in wardrobe with laminate/veneer/glass to Architect's design and specification.

c) Air-Conditioning

- i) Ducted fan coil unit air-conditioning system to Living/Dining to Engineer's design and
- ii) Wall-mounted fan coil unit air-conditioning system to Bedrooms to Engineer's design and specification.

d) Water heater

Hot water supply shall be provided to all Bathrooms and Kitchens.

e) Security System

- i) Digital lock (Samsung) to unit main entrance door.
- ii) Audio/Video Intercom System to Unit.
- iii) Security Card Access Control System to Lift Lobby, Gyms and Pedestrian Side Gates.
- iv) Closed Circuit Television System (CCTV) surveillance to 1st storey Lift Lobby and designated common areas.

18) ELECTRICAL SCHEDULE

ITEM	UNIT TYPE		
	1BR	2BR	3BR
Lighting Point	7	10	18
13A Switched Socket Outlet	12	16	22
13A Switched Socket for Washing Machine	1	1	1
Storage Heater	1	2	3
Data/Telephone Outlet	2	3	4
Cooker Hood Point	1	1	1
Cooker Hob Point	1	1	1
Electric Oven Point	1	1	1
Audio/Video Intercom Unit	1	1	1
Aircon Isolator	1	2	2
Bell Push C/W Bell Point	1	1	1

Marble/Compressed Marble/Limestone/Granite

Marble/compressed marble/limestone/granite are natural stone materials containing veins with tonality differences. There will be colour and markings caused by their complex mineral composition and incorporated impurities. While such materials can be pre-selected before installation, this non-conformity in the marble/compressed marble/limestone/granite as well as non-uniformity between pieces cannot be totally avoided. Granite tiles are pre-polished before laying and care has been taken for their installation. However, granite, being a much harder material than marble, cannot be re-polished after installation. Hence, some differences may be felt at the joints. Subject to clause 14.3, the tonality and pattern of the marble, limestone or granite selected and installed shall be subject to availability.

Timber strips

Timber strips are natural materials containing veins and tonal differences. Thus, it is not possible to achieve total consistency of colour and grain in their selection and installation. Timber strips are also subject to thermal expansion and contraction beyond the control of builder and Vendor. Natural timber that is used outdoors will become bleached due to sunlight and rain. Thus, the cycle of maintenance on staining will need to be increased as required. Notwithstanding this note, the Vendor shall remain fully responsible for the performance of its obligations under clause 9 and clause 17.

Air-Conditioning System

To ensure good working condition of the air-conditioning system, the system has to be maintained and cleaned on a regular basis by the Purchaser. This includes the cleaning of filters, clearing of condensate pipes and charging of gas. The Purchaser is advised to engage his/her own contractor to service the air-conditioning system regularly.

Television and/or Internet Access

The Purchaser is liable to pay annual fee, subscription fee and such other fees to the television and/or internet service providers or any other relevant party or any relevant authorities. The Vendor is not responsible to make arrangements with any of the said parties for the service connection for their respective channels and/or internet access.

Materials, Fittings, Equipment, Finishes, Installations and Appliances

Subject to Clause 14.3, the brand, colour and model as specified for all materials, fittings, equipment, finishes, installations and appliances to be supplied shall be provided subject to the Architect's selection and market availability.

Layout/Location of Fan Coil Units, Electrical Points, Television Points, Telecommunication Points, Audio/ Video Intercom System, Door Swing Positions and Plaster Ceiling Boards

Layout/Location of fan coil units, electrical points, television points, telecommunication points, audio video intercom system, door swing positions and plaster ceiling boards are subject to the Architect's final decision and

Warranties

Where warranties are given by the manufacturers and/or contractors and/or suppliers of any of the equipment and/or appliances installed by the Vendor at the Unit, the Vendor will assign to the Purchaser such warranties at the time when vacant possession of the Unit is delivered to the Purchaser. Notwithstanding this assignment, the Vendor shall remain fully responsible for the performance of its obligations under clause 9 and clause 17.

The false ceiling space provision allows for the optimal function and installation of M&E services. Access panels are allocated for ease of maintenance access to concealed M&E equipment for regular cleaning purposes. Where removal of equipment is needed, ceiling works will be required. Location of false ceiling is subject to the Architect's sole discretion and final design.

Glass is manufactured material that is not 100% pure. Invisible nickel sulphide impurities may cause spontaneous glass breakage, which may occur in all glass by all manufacturers. The Purchaser is recommended to take up home insurance covering glass breakage to cover this possible event. Notwithstanding this note, the Vendor shall remain fully responsible for the performance of its obligations under clause 9 and clause 17.

Mechanical Ventilation System

Mechanical ventilation fans and ducting are provided to toilets which are not naturally ventilated. To ensure good working condition of the mechanical ventilation system, the mechanical ventilation system for the exhaust system within internal toilets (where applicable) is to be maintained by the Purchaser on a regular basis.

All wall finishes shall be terminated at false ceiling level. There will be no tiles/stone works behind kitchen cabinets /vanity cabinet/ mirror.

Prefabricated Toilets/Prefabricated Bathrooms

Certain Master Bathrooms, Bathrooms and W.C.s may be prefabricated construction and all penetrations are sealed at manufacturer's factory prior to installation on site. Any subsequent penetrations are not recommended as they will compromise the waterproofing warranty.

Selected tile sizes and tile surface flatness cannot be perfect and are subject to acceptable range described in Singapore Standards SS483:2000.

Telephone reception on mobile phones within the Housing Project is subject to availability/provision of satellite/ wireless coverage by the respective mobile telephone network service providers and is not within the purview/ control of the Vendor.

The Vendor shall endeavour to procure a service provider for cable television and/or internet services (the "Cable Services") to provide the necessary cabling or connection from its network to the Unit/Building and/or the Housing Project (or any part of parts thereof), so as to enable the Unit/Building and/or the Housing Project to receive the Cable Services. In the event despite reasonable efforts being made by the Vendor, the Vendor is unable to procure any service provider to provide the said cabling or connection, thereby resulting in there being no Cable Service available in the Unit/Building and/or the Housing Project, the Vendor shall not be liable to the Purchaser for any compensation or for any damages, costs, fees, expenses or losses whatsoever, or howsoever incurred by virtue of the Purchaser being unable to obtain the Cable Services in the Unit/Building and/or the Housing Project.



THE DEVELOPERS

SUSTAINED LAND PTE. LTD.

Since its inception in 2006, Sustained Land has developed more than 2,500 residential units, affirming its reputation as one of Singapore's premier property developers. Its repertoire of iconic residential property projects include Sturdee Residences, Tre Residences, The Poiz Residences and The Poiz Centre, Sea Horizon, Coastal Breeze Residences, 833 MB Residences, Tivoli Grande, The Line, 38 iSuites, Regent Residences and 8M Residences.

HO LEE GROUP PTE. LTD.

Incorporated in 1996. Ho Lee Group, through its subsidiaries, offers construction, steel fabrication, property development and material and machinery supply services. Ho Lee Group's property development portfolio includes commercial and residential properties such as the Built-to-Order Mauser Factory in Tuas, The Watercolours Executive Condominium and The Heron Bay Executive Condominium.

KWONG LEE LAND PTE. LTD.

Kwong Lee Land co-developed Sturdee Residences with Sustained Land and Ho Lee Group. Kwong Lee Land is the property arm of Kwong Lee Engineering, which started in 1969. It has since established itself as one of Singapore's most relied upon spiral steel pipe manufacturer, having provided a large portion of Singapore's water transmission mains.





IIICUSCADEN

PROUDLY DEVELOPED BY







While every reasonable care has been taken in preparing this brochure, the developer and its agent cannot be held responsible for any inaccuracies. All statements, specifications and plans are believed to be correct but are not regarded as statements or representations of fact. All information and specifications are current at the time of print and are subject to change as may be required and cannot form part of the contract. All floor plans are subject to any amendments approved or which may be approved by the relevant authorities. Renderings and illustrations are artist's impressions only and photograph's are only decor suggestions and do not necessarily represent as-built standard specifications and none can be regarded as representations of fact. Floor areas are approximate measurements and are subject to final survey. The materials and finishing to be used are subject to changes and availability. The model and the showflat are subject to changes as may be required or approved by the relevant authorities.

Developer: SL Capital (2) Pte Ltd • Company Registration Number: 201616019M • Developer's Licence No. C1245 dated 21 September 2018 • Tenure of Land: Estate in Fee Simple (Freehold) • Expected Date of Vacant Possession: 16 November 2021 • Expected Date of Legal Completion: 16 November 2023 • Lot & Mukim No.: 01563C & 02331V TS 24 • Building Plan No.: A1698-00589-2016-BP01, A1698-00589-2016-BP02 • Encumbrances: Mortgage registered in favour of Malayan Banking Berhad

